

URGENT: VOLUNTARY MEDICAL DEVICE CORRECTION			
Description Handling guidance for specific catalog numbers of Alcon Phaco Tips when used with included plastic wrench			
Relevant Product	Alcon Phaco Tips (see Attachment 1)		
Alcon Record ID	2023.011		

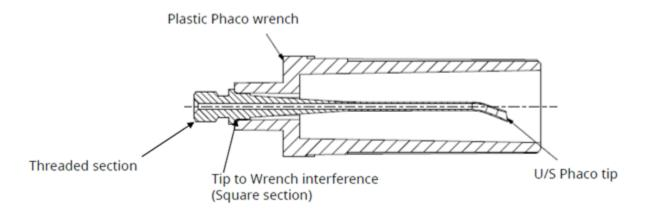
July 4, 2023

«Ship\_to\_Name» «Address» «City\_», «State» «Zip\_Code» Account «Account»

Dear Healthcare Professional,

Alcon has become aware of the potential for the Phaco Tip wrench to generate plastic shaving particles if the Phaco Tip is over-tightened to the handpiece to the point where the wrench slips over the tip-to-wrench interface.

Please review the following information regarding specific catalog numbers of Alcon Phaco Tips and packs or kits containing those Phaco Tips. The purpose of this letter is to provide you with additional guidance on handling of the plastic wrench when tightening the Phaco Tip to mitigate the risk of generating plastic particles.



Alcon has reported this issue to Health Authorities in accordance with applicable regulations. Our records indicate that you have received or may receive an Alcon product containing a Phaco Tip with a plastic wrench, see *Attachment 1* for a list of relevant catalog numbers.



## Reason for the Voluntary Medical Device Correction:

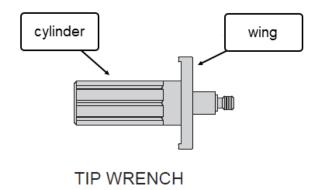
Alcon has detected an increase in complaints of plastic particles associated with Phaco Tips. Laboratory analysis of retrieved particles revealed that the composition of the particles is consistent with the plastic wrench material. Globally, complaints of plastic particles associated with Phaco Tips represent less than 0.01% of Phaco Tips sales volume. Alcon has received a limited number of reports of adverse events associated with this issue.

## Potential patient impact

If particles are generated from the plastic wrench by overtightening the Phaco Tip and those particles subsequently enter the patient's eye during surgery, there is a potential risk of intraand/or post-operative complications, including intraocular tissue damage, bleeding, and/or associated inflammation.


## Actions to be taken by the Customer / User:

- A. In order to mitigate the potential for the wrench to be damaged by overtightening the Phaco Tip and associated generation of plastic particles, Alcon is advising customers of the following precautions:
  - To fasten the tip into the handpiece, grasp the plastic wrench by the cylindrical part of the wrench. Overtightening by leveraging the wings can increase the likelihood that the wrench may slip over the tip-to-wrench interface, causing damage to the wrench, and has the potential to generate plastic particles which may remain on the exterior of the Phaco Tip and/or distal end of the phaco handpiece.





• If the wrench slips, or you suspect that the wrench may have slipped, during the process of threading the tip to the handpiece, do not apply the infusion sleeve over the Phaco Tip.



- Thoroughly flush the tip using the console irrigation functionality.
- Inspect the Phaco Tip and distal end of the phaco handpiece for particle presence under magnification and illumination.
- If particles are present on the Phaco Tip and/or phaco handpiece, use the console irrigation functionality to flush the tip again.
- After flushing, inspect again to verify no particles are present. Upon confirming that the observed particle(s) is no longer present, proceed with application of the infusion sleeve and instrument setup.
- B. To acknowledge your receipt of this Voluntary Medical Device Correction notification, please take the following steps:
  - 1. Forward this notification to all departments or organizations using Alcon Phaco Tips.
  - 2. See *Attachment 1* for the list of relevant Alcon catalog numbers. You may receive shipments containing Phaco Tips manufactured prior to issuance of this Voluntary Medical Device Correction.
  - 3. Follow the risk mitigation precautions provided in this notice when using identified catalog numbers of Phaco Tips, procedure pack, or Alcon Custom Pak<sup>®</sup>.
  - 4. Please complete the attached *"Response Form"* indicating your understanding of the included instructions and **return the attached "Response Form" via email to Alcon.**
  - 5. Keep *Attachment 1* for your records.

In the event you have experienced adverse events or product quality issues related to this communication, please contact Alcon via email (qa.complaints@alcon.com) or by phone (+4535153952).



Should you have any questions or concerns about this matter, please feel free to call our Customer Service or contact your Alcon Sales Representative.

Sincerely,

Heather Attra Senior Vice President, Quality and Regulatory Affairs



RESPONSE FORM				
MA 2023.011 Handling guidance for specific catalog numbers of Alcon Phaco Tips when used with included plastic wrench	<mark>«Ship_to_Name»</mark> «Address» «City_», «State» «Zip_Code» Account «Account»			
Please follow these important steps:				
To acknowledge your receipt of this Voluntary Medical Dev please take the following steps:	vice Correction notification,			
<ol> <li>Forward this notification to all departments or or Tips.</li> </ol>	ganizations using Alcon Phace			
<ol> <li>See Attachment 1 for the list of relevant Alcon cata shipments containing Phaco Tips manufactured pri Medical Device Correction.</li> </ol>	•			
<ol> <li>Follow the risk mitigation precautions provided in the catalog numbers of Phaco Tips, procedure pack, or</li> <li>Please complete the attached <i>"Response Form"</i> indicates the stack of the stack of</li></ol>	Alcon Custom Pak <sup>®</sup> . ating your understanding of th			
included instructions and <b>return the attached</b> " Alcon.	Response Form" via email t			
5. Keep <i>Attachment 1</i> for your records.				
Email: <u>qa.nordic@alcon.con</u>	<u>1</u>			
Your signature below attests that you have read and un instructions.	derstood Alcon's request and			
Signature of Facility Representative:				
Printed Name and Title:				
Date:				



## Attachment 1: List of relevant products and catalog numbers

Below products and Custom Paks and Procedure Paks containing these products are within the scope of this Voluntary Medical Device Correction.

Catalog Number	Item Description	Catalog Number	Item Description
8065752066	0.9MM ABS MINI 45K TIP	C29188-02	DK-CENTURION CUSTOM PAK OUH
8065750958 ASSY,SHIP,CONSTELLATN FRAG TIP		C25148-05	DK-CENTURION PAK MORTZOS
8065750852 ASSY,SHIP,TIP MINI FL 30K		C25148-06	DK-CENTURION PAK MORTZOS
8065752200	CEN FMS PACK,ACT,.9U 30 BAL	C18963-12	DK-CENTURION PHACO PAK
8065752201	CEN FMS PACK,ACT,.9U 45 BAL	C18963-13	DK-CENTURION PHACO PAK M/IA HP
8065752193	8065752193 CEN FMS PAKC,ACT,.9U 45K MF		DK-CONSTELLATION 25+ GAUGE COMBI
C08561-33	DK-AALBORG SYGEHUS	C28370-06	DK-CONSTELLATION 25+ GAUGE COMBI
C29192-01	DK-AALBORG SYGEHUS - CENTURION	C22508-06	DK-CPKB CONSTELLATION PHACO
C16609-13	DK-CATARACT	C14835-22	DK-CPKB ODENSE INFINITI PAK
C17954-12	DK-CATARACT PACK	C23202-10	DK-HANNE ROED CATARACT
C17500-09	DK-CATARACT PACK - KELMAN	C25340-08	DK-HOLSTEBRO CENTURION PAK
C24037-06	DK-CATARACT PAK	C29071-02	DK-HØRSHOLM PRIVATKLINIK CPAK
C24037-07	DK-CATARACT PAK	C25341-04	DK-INFINITI JENS ØSTERGAARD
C21680-16	DK-CATARACT PAK	C25148-04	DK-INFINITI PAK MORTZOS
C16466-18	DK-CATARACT PAK	C20360-13	DK-KATARAKT PAK
C27592-02	DK-CATARACT PAK 2	C19124-07	DK-KATARAKT PAKKE
C18107-10	DK-CATARACT PAK TIL INFINITI	C13888-16	DK-KATARAKT PAKKE
C18107-11	DK-CATARACT PAK TIL INFINITI	C18706-13	DK-NÆSTVED SYGEHUS
C28940-02	DK-CENTURION C PAK GRENÅ	C18706-14	DK-NÆSTVED SYGEHUS
C29188-01	DK-CENTURION CUSTOM PAK OUH	C28216-05	DK-ØJENKLINIKKEN MORS
C25913-03	DK-ØJENLÆGERNES CENTER REGION	C26453-06	DK-SUSANNE TVEDE CPAK
C20169-11	DK-PHACO CUSTOM PAK- HESTETORVET	C25327-08	DK-VENDSYSSEL KATARAKT PAK
C20169-12	DK-PHACO PAK-HESTETORVET	C27573-05	S-MEMIRA CPAK 1 - CENTURION BAL30
C25899-05	DK-RANDERS CENTURION PAK	8065750853	TS TIP,45KT,MINI FL AB 0.9MM
C25899-06	DK-RANDERS CENTURION PAK	C25325-06	DK-SEC CATARACT CENTURION
C28979-02	DK-REGION HS - KATARAKT - CENTURION	n/a	n/a

*If you have any questions about Alcon products, please feel free to call your Alcon Sales Representative.*